## Restorative Justice Pilot Evaluation Preliminary Report

Submitted To: The State Court Administrator's Office

January, 2016



## Restorative Justice Pilot Evaluation Preliminary Report

For more information, please contact: Chandra Winder, MPA cwinder@omni.org 303.839.9422 Jean Denious, PhD jdenious@omni.org 303.839.9422

For General Inquiries/Questions p. 303-839-9422 f. 303-839-9420 OMNI Institute 899 Logan Street, Suite 600 Denver, CO 80203 www.omni.org

## Table of Contents

Background	2
Methods	3
Development of Evaluation Plan and Measurement Tools	3
Measures	3
Sample	4
Results	
Demographics of Offender Youth	5
Process Data	6
Victim Participation Data	8
Youth Offender Accountability	9
Satisfaction Data	
Offender satisfaction	
Victim Satisfaction	
Community Member Satisfaction	
Recidivism	
Discussion	
Limitations	
Evaluation Recommendations	
Appendix A	i

## Figures

Figure 1: Race/Ethnicity	6
Figure 2: Referral Source for RJ participants	6
Figure 3: Type of RJ process	7
Figure 4: Victim Participation	9
Figure 5: Sense of Accountability at Pre and Post	
Figure 6: Satisfaction Questions asked of All Participants	
Figure 7: Offender Specific Satisfaction Questions	
Figure 8: Victim Specific Satisfaction Questions	
Figure 9: Community Member Roles	
Figure 10: Community Member Specific Satisfaction Questions	

## Background

In 2013, House Bill 13-1254 was approved by the Colorado State Legislature and signed by the Governor to create funding for the development of restorative justice in Colorado. The statute created four restorative justice pilot programs for youth being diverted from the juvenile justice system in the 10<sup>th</sup>, 12<sup>th</sup>, 19<sup>th</sup>, and 20<sup>th</sup> judicial districts. The State Court Administrator's Office (SCAO), along with the Colorado Restorative Justice Council, has overseen the pilot from its initial approval in the legislature to the development and implementation of the restorative justice programs in each judicial district.

In 2014, OMNI Institute (OMNI) was awarded a grant from SCAO to conduct an evaluation of the pilot in order to document its implementation and impacts, and satisfy legislative requirements for monitoring and reporting. More specifically, the evaluation has sought to address the following questions:

- What are the numbers, demographics, and program completion rates of youth participating in the pilot program (across the four sites)?
- What restorative justice practices are implemented across cases and programs?
- Do youth show increased levels of accountability and express satisfaction following participation in the restorative justice process?
- Are victims and participating community members satisfied with their experiences in the restorative justice process?
- What is the recidivism rate of youth who successfully completed the program?

Answers to these questions help document whether the pilot sites, and overall program, have been effective in referring and serving eligible youth, repairing harm to victims and the community, and reducing youth recidivism through programming that promotes the principles of restorative justice: relationship building, responsibility, reintegration, respect, and repairing harm.<sup>1</sup>

In 2015, House Bill 15-1091 expanded the restorative justice pilot to allow petty and municipal charges to be eligible for diversion. This change went into effect in August, 2015, allowing a greater number of youth to be served by the pilot programs.

Finally, this report reflects a preliminary analysis of the data available to date, with a more comprehensive report to be provided in July 2016.

<sup>&</sup>lt;sup>1</sup> SCAO and the Restorative Justice Council also sought to understand the cost effectiveness of the program, but this question was not addressed as part of the evaluation conducted by OMNI.

### METHODS

#### Development of Evaluation Plan and Measurement Tools

In order to collect data for addressing the evaluation questions, OMNI Institute worked with SCAO and the Colorado Restorative Justice Council (RJ Council) to:

- Develop and refine survey tools for youth, victims, and offenders (for assessing pre- and post-program accountability among youth; and satisfaction for all parties following participation in the restorative justice process)
- Specify data collection fields for documenting individuals and cases processed by each pilot site, including information such as youth demographics, the offense type/level, victim participation, restorative justice practices used (i.e., circle, community group conferencing), and whether an agreement was reached.
- Develop an online case management software system for pilot programs to enter individual- and case-level data, and to support them in monitoring and improving adherence to data collection protocols through provision of evaluation technical assistance.

Once these tools and systems were finalized, OMNI provided training to program staff, and initiated ongoing evaluation work including survey data entry, regular auditing of the data, and provision of evaluation technical assistance to support timely data collection, data submission and resolution of data related issues.

These efforts have created a basic infrastructure to support standardized data collection, allowing for systematic processes and analysis of restorative justice efforts across multiple programs.

#### Measures

In addition to youth demographics, the evaluation included collection of individual- and case-level process measures such as the referral source, offense level and type, participation of the victim(s), and the restorative justice practices implemented. The demographic and process data were captured by program staff and entered into a central case management software system, Efforts to Outcomes (ETO), managed by OMNI.

Second, a measure of accountability (i.e., feelings of responsibility for one's offense and recognition of the harm it caused to others) was collected from offenders at two time points (pre-restorative justice program participation and post-restorative justice process) to assess positive change on this targeted outcome.

Third, satisfaction data were captured from offenders, victims, and community members. Questions focused on each individual's role, their participation in the restorative justice process, experience interacting with others in the restorative justice process, and their overall satisfaction with the experience. Specific questions are displayed in the example surveys in Appendix A as well as in the Results section of the report.

The measure of youth's accountability and satisfaction data for all parties were gathered through the surveys<sup>2</sup>. Offenders completed the pre-survey at the beginning of their involvement in the restorative justice program, and all participants in the restorative justice process (offenders, victims, and community members) completed surveys immediately following participation in the restorative justice process in order to capture satisfaction data.

Finally, recidivism data were examined in order to understand the longer term impact of restorative justice on youths' re-offense. The Restorative Justice Legislation specified the importance of examining, for any youth who participated in the restorative justice pilot programs, any subsequent arrests or filings within one year<sup>3</sup>.

#### Sample

As specified in the legislation, youth participating in the restorative justice pilot were participating in pre-filing diversion. Data included in this report include only those who began and completed their restorative justice process and juvenile diversion contract between July 1, 2014 and September 30<sup>th</sup>, 2015<sup>4</sup>. During this timeframe, 231 youths participated in a restorative justice process and completed their restorative justice contracts. These 231 youths reflected 185 cases referred to the restorative justice pilot programs, with the number of youthful offenders associated with each case ranging from one to four.

Youth included in the analyses were marked as 'suitable' for restorative justice and were within the juvenile age range (10-17) at the time of offense<sup>5</sup>. Any youth outside of these parameters were not included. Additionally, the number of youths (n) included for each question sometimes varied as a result of missing data or data that did not fit diversion criteria<sup>6</sup>.

Data included in the pre-post analyses of youths' accountability reflected the 69.7% of the 231 youths (n=161) who completed both the pre- and post-survey. Paired samples t-tests were run on

<sup>&</sup>lt;sup>2</sup> Surveys can be found in Appendix A

<sup>&</sup>lt;sup>3</sup> This definition of recidivism to include subsequent arrests or filings is more stringent than definitions of recidivism found in juvenile probation or juvenile diversion which both look at only filings that occur in the one year after participation in the program.

<sup>&</sup>lt;sup>4</sup> Due to the timing of analyses for this report, full data for the second quarter of FY15-16 were not yet available to be included.

<sup>&</sup>lt;sup>5</sup> Some juveniles turned 18 between the date of offense and their participation in restorative justice. Thus, a small number of 18 year olds did participate in restorative justice pilot programming.

<sup>&</sup>lt;sup>6</sup> For example, if a level of charge was outside of what was expected to be included in the restorative justice pilot (i.e. Class 1 Felony), these data were recoded as missing given the likely data entry error.

the individual questions as well as the overall accountability scale and findings are presented in the Results section of this report.

Data included in the satisfaction results include responses from youth offenders, victims, and community members. Of the 185 cases represented in this dataset, 172 offenders<sup>7</sup>, 89 victims, and 407 community members provided satisfaction data.

In order to assess the long-term outcome of recidivism, OMNI and SCAO worked with the Division of Criminal Justice (DCJ) to obtain information on statewide district level offenses and filings for all youth who had exited restorative justice programming. Analysis and observations reflect only filings (and do not include arrests) that occurred in the year following restorative justice program participation. Filing data were extracted from the Judicial Department's Integrated Colorado Online Network (ICON) information management system via the Colorado Justice Analytics Support System (CJASS) by DCJ's Office of Research and Statistics and analyzed by OMNI. These data informed whether individuals met the criteria for recidivism for diversion: a filing or filings for a new offense (criminal, misdemeanor, or juvenile delinquency) up to one year after they exited the program.

## Results

The vast majority of the youth were served by three of the four judicial district pilot programs. **The largest proportion of youth were served by the 20<sup>th</sup> judicial district, 39% (n=90)**. The 19<sup>th</sup> judicial district served the next largest proportion of youth at 35% (n=80). The 12<sup>th</sup> judicial district served 26% (n=59) and the 10<sup>th</sup> served 1% (n=2).

### DEMOGRAPHICS OF OFFENDER YOUTH

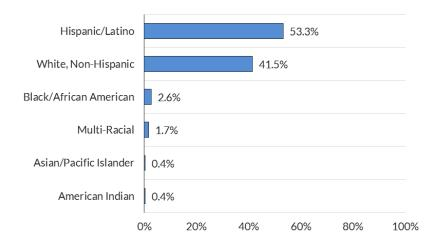
Demographic data were gathered to understand the population being served by the restorative justice pilot programs.

- 56% of youth served were male.
- Over half of participants were identified as Hispanic/Latino (53%) and just under half were identified as White, non-Hispanic (41.5%).

<sup>&</sup>lt;sup>7</sup> This number may be greater than the number of matched pre- and post-surveys because all post-surveys completed were included in the satisfaction results, even if a corresponding pre-survey was not obtained.



#### Figure 1: Race/Ethnicity

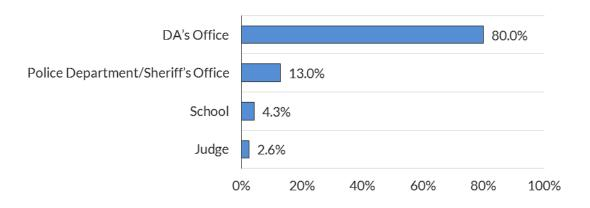


• The age of the youth participating in restorative justice ranged between 10 and 18<sup>8</sup>, and the **average age of the offender youth was 14.7 years.** 

#### **PROCESS DATA**

Youth referred to the restorative justice programs came from a variety of referral sources, but the vast majority were referred from the DA's Office (80.0%). Figure 2, below, displays the referral sources.

#### Figure 2: Referral Source for RJ participants



<sup>&</sup>lt;sup>8</sup> All youth were between 10 and 17 at the time of offense.

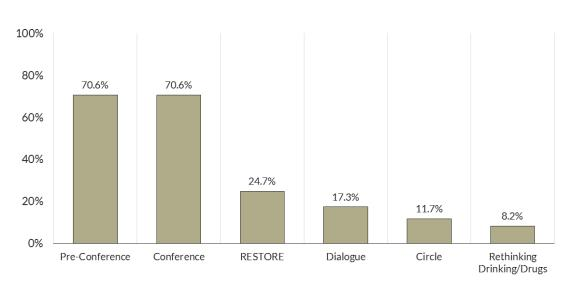


**Nearly all youth were referred to restorative justice pre-file: alternative to filing petition (97.4%)**. A handful of youths were referred pre-file: alternative to summons/arrest (2.6%).

**Just over half of all charges were misdemeanors (58%)**, with petty offenses making up 35% of the charges. The remaining charges were felonies, class three, four, five, or six. Descriptions of the charges included the following:

- Trespassing,
- Assault,
- Burglary/Theft,
- Arson,
- Underage possession of marijuana or marijuana paraphernalia,
- Criminal Mischief,
- Disorderly Conduct (fight/weapon), and
- Disturbing the peace

Youth participated in a number of restorative justice processes, as displayed below in Figure 3. Youth frequently participated in more than one process; thus, percentages in the table below do not equal 100%.



#### Figure 3: Type of RJ process

In all cases that were included in this set of analyses, the participants were able to reach an agreement during the restorative justice process. The vast majority of youth (97.4%) were able to successfully repair harm, completing their agreement and their contract. In the few cases where

youth did not successfully complete their contracts, youth were unsuccessful due to an arrest on a new charge or failure to comply with the terms of their contract.

#### Victim Participation Data

During the time period reflected in this report<sup>9</sup>, data were available for 201 victims in the ETO case management software. In some cases, youth were counted as both offenders and victims due to the mutual responsibility for harm to each other. Given the challenge in asking youth to separate their experiences as an offender and then as a victim, the standard protocol was to administer only the offender survey to youth representing both an offender and victim. This process was established since the offender survey contained similar measures as the victim survey while also ensuring pre- and post-data would be collected on their feelings of accountability. The data reflected in this section include only individuals who were identified solely as a victim.

As displayed in Figure 4 below, just over half of the victims were contacted for participation in the restorative justice process (64%) Of those that were contacted, 73% (87 total) participated in a restorative justice process. For those that did not participate, programs were asked to report the reason for their lack of participation.

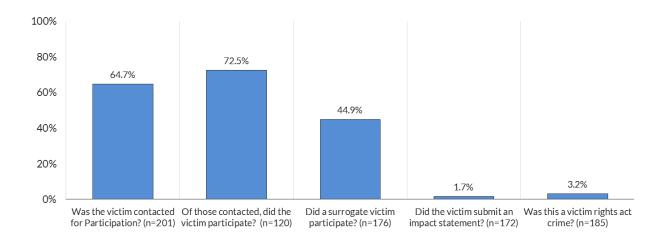
Reasons why a victim might not participate included being unavailable (27%), not interested (8%), and 'other' (66%). Those that had entries under 'other' were primarily cases involved in RESTORE where a retailer representative is used as a surrogate victim. In 45% of the victim records, a surrogate victim was noted as having participated.

Few victims submitted an impact statement with only one percent of victims having been recorded as having done so. Only three percent of cases were considered a Victim Rights Act crime.

<sup>&</sup>lt;sup>9</sup> July 1, 2014 through September 30<sup>th</sup>, 2015



#### Figure 4: Victim Participation

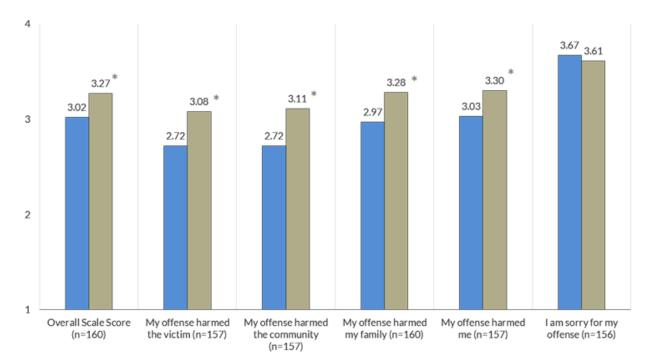


#### YOUTH OFFENDER ACCOUNTABILITY

Youth were asked to complete a pre-survey prior to their involvement in the restorative justice program and a post-survey following their participation in the restorative justice process which included questions about their sense of accountability. Response options ranged from 1 to 4, with 1 indicating 'strongly disagree' and 4 indicating 'strongly agree.' The figure below displays both the pre- and post-survey mean scores, the p-value and whether the change from pre-survey to post-survey was statistically significant.

Taking responsibility for the offense is a qualifying factor for participation in restorative justice. Likely as a result of youth having already taken responsibility, scores indicated that youth already felt a high level of accountability for their offense at the time they completed the pre-survey. However, a statistically significant increase was observed from pre- to post-survey. When questions were examined individually, scores showed a statistically significant change on four of the five questions, highlighting that participation in the restorative justice pilot programs was positively associated with increases in youths' sense of accountability.





#### Figure 5: Sense of Accountability at Pre and Post

### SATISFACTION DATA

All participants in the restorative justice process (offenders, victims, and community members) were asked to complete a satisfaction survey in order to understand their experience and to assess whether their goals for the process were met. Responses to the satisfaction questions were on a scale of 1 to 4, with 1 indicating 'strongly disagree' and 4 indicating 'strongly agree.'

Questions asked of all participants are displayed below in Figure 6. Participants also responded to a few questions that were unique to either one or two of the surveys based on participant type<sup>10</sup>. These questions are displayed separately in subsequent figures, broken out by individual completing the survey. Parents of offenders are included in the community member group.

HIGH LEVELS OF SATISFACTION WERE REPORTED ACROSS ALL QUESTIONS. OPEN ENDED RESPONSES OVERWHELMINGLY INDICATED THAT EXPECTATIONS WERE MET AND PARTICIPANTS APPRECIATED THE RESTORATIVE JUSTICE PROCESS.

<sup>&</sup>lt;sup>10</sup> For example, an offender responded to questions about the victim and community members treating him/her with respect, whereas a victim responded to questions about the *offender* and community members treating him/her with respect.

As shown in Figure 6, the mean scores indicate a high level of satisfaction across the common satisfaction questions with all responses falling between a 3 (Agree with the statement) and 4 (Strongly Agree with the statement).



#### Figure 6: Satisfaction Questions Asked of All Participants

Participants overwhelmingly indicated their satisfaction when responding to the overarching question regarding satisfaction, 'I am satisfied with my restorative justice experience'. Specifically, results demonstrated the following:

- 94% of offenders reported that they agreed (31%) or strongly agreed (63%) with this statement.
- 96% of victims reported that they agreed (40%) or strongly agreed (56%) with this statement.
- 96% of community members reported that they agreed (25%) or strongly agreed (71%) with this statement.

### Offender Satisfaction

Overall, mean responses of offender participants indicated positive levels of satisfaction both in the common satisfaction questions (those found in Figure 6, above) and questions that were unique to the offender, as displayed in Figure 7, below.



#### Figure 7: Offender Specific Satisfaction Questions

Offenders were also given the opportunity to respond to open ended questions regarding their initial goals when they entered the program, whether those goals were met, and any additional comments they wished to share about their overall experience. A few quotes from each question are included below.

"I was hoping to be able to come out of this as a changed person. I definitely will not steal again, being that I know the consequences now."

*"I do wish to make up for the wrong I've done, to my family and to owner and family of the car. I want to finish knowing I've made things right and to make everything right with the community."* 

"My goal was to get past this and we did and things will be okay."

*"I love the Restorative justice program. It helped hear all the pain done to all the individuals but also to myself."* 

"I loved how the restore volunteers treated me with respect and proved to me I was better than my crime without labeling me."

#### Victim Satisfaction

Victims responded to the satisfaction questions following their participation in a restorative justice process. Victim participants indicated a consistently high level of satisfaction, with all responses falling between a 3 and a 4, and nearly all 3.5 or above. In addition to the victim satisfaction data displayed in Figure 6, above, Figure 8, below, displays the questions that were only asked of victims.



#### Figure 8: Victim Specific Satisfaction Questions

Victims also had the opportunity to respond to open ended questions about their goals and experience in the restorative justice program. A few quotes are included below.

"My goals for the process were to understand why what happened, happened. And for a solution to be made. I feel better now that I know what everyone thinks."

"My goal was to make sure the person who committed the crime understood that he violated me and my family. I was hoping to hear how and why he did this. My goal was met and it's more clear to me."

*"I really like how all this was calmly discussed and how we all had a say in what we were discussing. And that I got to see everything from multiple points of view."* 

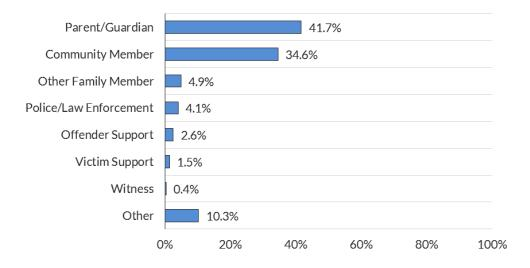


"Although I was nervous, I am glad we did this. I have more respect for [offender name] now that we've had the chance to actually talk to him. I hope this works for other kids!"

#### **Community Member Satisfaction**

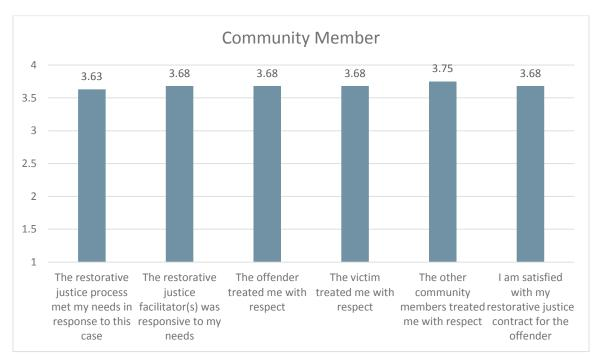
The Community Member survey included additional information about their specific role in the restorative justice process. As seen in the data displayed below, the largest proportion of respondents were parents (41.7%) with the second largest proportion identifying themselves simply as community members (34.6%)

#### Figure 9: Community Member Roles



Similar to offenders and victims, community members also indicated a high level of satisfaction. Data displayed in Figure 10, below, show questions that were unique to the community member satisfaction survey.





#### Figure 10: Community Member Specific Satisfaction Questions

Finally, community members also had the opportunity to respond to open-ended questions about their experience, their goals and other thoughts on the process.

"I didn't know what to expect but I was pleased with how the program was with making the kids understand that it's not just a personal consequence but everyone else suffers. My kid understands what to do next and has taken responsibility for actions."

"For the youth to understand the impact their actions have on everyone; especially themselves."

*"Very openly respectful and for finally more involvement and consequences with a positive outcome not just for them but especially the community."* 

"This is a great program and I feel like youth can learn from it. I heard how the parents all said that since the incident, families became closer. And their communication opened up more."

### RECIDIVISM

The Restorative Justice Legislation specified the importance of examining, for any youth who participated in the restorative justice program, any subsequent arrests *or* filings within one year of completing the restorative justice process. Data were only comprehensively available for youth who had received a district level filing sometime in the year after their participation in the restorative justice program. Thus, the following analysis and observations consider only filings that occurred in the year following restorative justice program participation.

During the fall of 2015, OMNI worked with DCJ and SCAO to obtain statewide recidivism data for any youth who had exited the restorative justice program since the start of data collection on the pilot. At the time recidivism data were requested, 258 youths had completed their participation in

a restorative justice pilot program; 9.7% (25) had been out of the restorative justice program for a full year, 42.6% (110) had been out of restorative justice at least six months, but less than a full year, and 47.7% had been out of restorative justice for less than six months.

Looking at youth for whom a full year of recidivism data were available (n=25) **overall,** 

PRELIMINARY ANALYSES FOUND THAT 8% OF YOUTH (EXITED FOR ONE YEAR) RECIDIVATED IN THE YEAR AFTER THE COMPLETION OF THEIR RESTORATIVE JUSTICE CONTRACT.

8% of youth recidivated in the year following the completion of their restorative justice contract.

Several factors were considered; first, data were examined to ensure that the arrest *and* filing occurred after participation in the restorative justice program in order to be considered true *post*-program recidivism.

Second, data were examined to identify whether youth recidivated within the first 6 months of completing the program. For those youth who had been out of the program for a full year and were found to have recidivated, all filings occurred in the second half of the year following completion of their contract.

The dataset provided for analysis included only those youth who had successfully completed their restorative justice contract; thus, it was not possible to compare recidivism rates of successful versus unsuccessful program participants.

Because the sample of youth for whom a full year of recidivism data were available was relatively small, additional analyses were conducted on a larger sample of youth who had completed their restorative justice contract at least 6 months prior to the time recidivism data were available, but less than one year (n=110). This *unofficial* examination of the data indicated that 8.2% of these youth had recidivated after completion of their restorative justice contract. While more time must elapse to calculate official recidivism rates for a larger sample, this supplemental analysis

suggests there may be relatively low recidivism for youth that participated in the restorative justice pilot.

## Discussion

These findings paint a promising picture of the restorative justice pilot program in Colorado. The four sites have collectively served and supported hundreds of youth offenders in repairing the harm of their offenses to victims and community members.

Youth were referred to restorative justice for a variety of offenses and often participated in more than one restorative justice process. Offender youth indicated an overall increased sense of accountability following the completion of the restorative justice process, and nearly all youth were able to successfully repair the harm caused by their offense.

The experiences reflected in the responses to the satisfaction survey indicate that participants are leaving the restorative justice process with a positive perspective of restorative justice and an improvement in their perspective of the justice system in general. Importantly, victims have overwhelmingly provided positive feedback, with open-ended responses indicating that participants appreciated and benefited from their participation in restorative justice. Further, participants' responses indicated that the restorative justice process improved their experience with the criminal justice system.

Finally, recidivism data were only available for a small proportion of youth who had completed their restorative justice contract. While the recidivism data indicated a relatively low rate of reoffense within the year following participation in restorative justice, a larger sample size is needed in order to make broader statements about the recidivism rate of youth participating in restorative justice.

### LIMITATIONS

As with all evaluations, the ability to address questions of interest hinges on the completeness and quality of the data collected. Missing data was an issue in particular for information regarding victims and victim participation. Data fields for capturing victim participation were missing for up to 25% of victims. In order to fully understand the participation of victims, programs must be consistent in collecting and entering full and complete data throughout the process.

Demographic and background data are entered by program staff into the ETO database (rather than provided directly by youth via a survey). While many program staff may still be determining this information based on youths' self-identification, the inability to monitor internal data collection and coding practices means there is room for misrepresentation of youths' demographics. Finally, with the numbers of youth served varying greatly across pilot programs, it is important to note that programs were not represented equally in these data sets; thus individual pilot program findings may differ.

### **EVALUATION RECOMMENDATIONS**

Data from the pilot restorative justice programs highlighted juveniles' increased sense of accountability following participation, and the success of the restorative justice process in helping offenders and victims meet their goals, repair harm to victims and the community, and yield high satisfaction from all participants. To ensure evaluation of the larger program effort continues to yield valid and actionable findings, and is responsive to the information needs of multiple stakeholders, we offer the following recommendations:

#### Continue to review and refine evaluation activities

- Identify opportunities to collect new information for cases where victims may not be participating in the process. These additional pieces of data could provide important information about the youths' experience as well as help account for data that currently appear to be missing for the victims.
- <u>Identify opportunities to capture additional short-term outcome data</u>. In addition to the sense of accountability scale, incorporating additional short-term outcome measures into the youth pre- and post-survey may help provide a greater depth of understanding of the potential impact of restorative justice on youth offenders. Outcomes of interest might include connection to community or family and measures of youths' beliefs or attitudes that are targeted through restorative justice practices and are predictive of reduced delinquency. With any changes or updates to the short-term outcomes, it may also be beneficial to reconsider the timing of the post-survey to be conducted following completion of the full restorative justice contract. This would ensure post outcome measurements are taken only after full participation in restorative justice. Satisfaction questions could continue to be completed immediately following the restorative justice process.
- Identify opportunities to meet all evaluation goals. One of the more challenging aspects of the evaluation has been to assess whether the principles of restorative justice (relationship building, responsibility, reintegration, respect, and repairing harm) are being promoted through the restorative justice pilot. While it can be assumed that these principles are a core focus of the restorative justice programs being implemented, no data were obtained to validate this assumption. Given the importance of these principles, and that they were originally identified as a goal of the evaluation, future efforts should explore means to operationalize and collect data related to these principles.
- Continue to support restorative justice practitioners through evaluation technical assistance. Data collection is an often complex process which can result in incomplete data. It will be important for programs to continue to receive ongoing support with regular

data auditing and technical assistance to ensure the completeness of their data. Additional data tools such as reports pulled from ETO and the data dashboard support documentation and communication of any data related issues identified allowing a technical assistance team to ensuring the greatest quality and completeness of data are available for the evaluation.

Ensure consistent and clear definitions and messaging regarding data collection and data entry. The pilot phase of the restorative justice programs has been instrumental in shaping and defining the evaluation participants, the timing of data collection and the data entry requirements. Through the process of the pilot phase, several tools were developed to help support consistent definitions and expectations. It will remain critical to build upon and refine these tools with feedback from pilot programs to ensure consistency and standardization across all programs.

## Appendix A

Case ID: \_\_\_\_\_

Survey Date: \_\_\_/\_\_\_/\_\_\_\_

Agency Name:

Offender



### **Pre Satisfaction Questionnaire**

As part of doing restorative justice, we would like you to answer some questions about your thoughts, feelings, and behaviors. There are no right or wrong answers so choose the answer that is closest to what you really think or feel. This survey will help make the restorative justice program useful for other people so please answer each question as thoughtfully and honestly as possible. **Please DO NOT put your name anywhere on this survey.** All of your answers will be kept private and will only be seen by the program staff and researchers.

Completing this survey is completely voluntary. Please read every question carefully and choose only one answer for each question. If you don't find an answer that fits exactly, use the one that comes closest.

Thank you for sharing your perspective.

What are your goals for the restorative justice process? What do you hope will be achieved as a result?

#### Please mark the box that best matches how much you agree with each item.

	Strongly Agree	Agree	Disagree	Strongly Disagree
I think restorative justice will help me deal with my offense.				
My offense harmed the victim.				
My offense harmed the community.				
My offense harmed my family.				
My offense harmed me.				
I am sorry for my offense.				
I think I will be able to repair the harm I caused to the <u>victim</u> .				
I think I will be able to repair the harm I caused to the <u>community</u> .				

#### COMMENTS:

Is there anything else you would like to say about the restorative justice process or about how this case is being handled?

Case	D:	
------	----	--

Survey Date: \_\_\_/\_\_\_/\_\_\_\_

Agency Name: Center for Restorative Programs

Offender



#### **Post Satisfaction Questionnaire**

As part of doing restorative justice, we would like you to answer some questions about your thoughts, feelings, and behaviors. There are no right or wrong answers so choose the answer that is closest to what you really think or feel. This survey will help make the restorative justice program useful for other people so please answer each question as thoughtfully and honestly as possible. **Please DO NOT put your name anywhere on this survey.** All of your answers will be kept private and will only be seen by the program staff and researchers.

Completing this survey is completely voluntary. Please read every question carefully and choose only one answer for each question. If you don't find an answer that fits exactly, use the one that comes closest.

Thank you for sharing your perspective.

What were your goals for the restorative justice process? What did you hope would be achieved as a result?

#### Please mark the box that best matches how much you agree with each item.

	Strongly Agree	Agree	Disagree	Strongly Disagree
The restorative justice process helped me deal with my offense.				
My crime harmed the victim.				
My crime harmed the community.				
My crime harmed my family.				
My crime harmed me.				
I am sorry for my crime.				
I think I was able to repair the harm I caused to the <u>victim</u> .				
I think I was able to repair the harm I caused to the <u>community</u> .				

	Strongly Agree	Agree	Disagree	Strongly Disagree
The restorative justice <u>facilitator(s)</u> treated me with respect.				
The <u>victim</u> treated me with respect.				

The <u>community members</u> treated me with respect.		
I felt safe during the restorative justice process.		
I am satisfied with my restorative justice experience.		
I am satisfied with my restorative justice contract.		
I would recommend restorative justice to others.		
The restorative justice process improved my experience with the criminal justice system.		

#### COMMENTS:

Is there anything else you would like to say about the restorative justice process or about how this case was handled?

Case ID:	
----------	--

Survey Date: \_\_\_/\_\_\_/\_\_\_\_

Agency Name: Center for Restorative Programs

Victim



### **Post Satisfaction Questionnaire**

As part of doing restorative justice, we would like you to answer some questions about your thoughts, feelings, and behaviors. There are no right or wrong answers so choose the answer that is closest to what you really think or feel. This survey will help make the restorative justice program useful for other people so please answer each question as thoughtfully and honestly as possible. **Please DO NOT put your name anywhere on this survey.** All of your answers will be kept private and will only be seen by the program staff and researchers.

Completing this survey is completely voluntary. Please read every question carefully and choose only one answer for each question. If you don't find an answer that fits exactly, use the one that comes closest.

Thank you for sharing your perspective.

What were your goals for the restorative justice process? What did you hope would be achieved as a result?

	Strongly Agree	Agree	Disagree	Strongly Disagree
The restorative justice process met my needs in response to this case.				
I had a voice in how my crime was dealt with.				
The restorative justice facilitator(s) was responsive to my needs.				
The restorative justice <u>facilitator</u> treated me with respect.				
The <u>offender</u> treated me with respect.				
The <u>community members</u> treated me with respect.				
I felt safe during the restorative justice process.				
I am satisfied with my restorative justice experience.				
I would recommend the restorative justice process to others				
The restorative justice process improved my experience with the criminal justice system.				

#### Please mark the box that best matches how much you agree with each item.

#### COMMENTS:

Is there anything else you would like to say about the restorative justice process or about how this case was handled?

Case	ID:	

Survey Date: \_\_\_/\_\_\_/\_\_\_\_

Agency Name: Center for Restorative Programs

**Community Member** 

# $\bigcirc$

### Post Satisfaction Questionnaire

As part of doing restorative justice, we would like you to answer some questions about your thoughts, feelings, and behaviors. There are no right or wrong answers so choose the answer that is closest to what you really think or feel. This survey will help make the restorative justice program useful for other people so please answer each question as thoughtfully and honestly as possible. **Please DO NOT put your name anywhere on this survey.** All of your answers will be kept private and will only be seen by the program staff and researchers.

Completing this survey is completely voluntary. Please read every question carefully and choose only one answer for each question. If you don't find an answer that fits exactly, use the one that comes closest.

Thank you for sharing your perspective.

My role in this restorative justice process is:

- □ Parent/Guardian
- Other Family member
- Witness
- Police/Law Enforcement
- Community Member
- Offender Support
- Victim Support
- Other \_\_\_\_\_

What were your goals for the restorative justice process? What did you hope would be

achieved as a result?

#### Please mark the box that best matches how much you agree with each item.

	Strongly Agree	Agree	Disagree	Strongly Disagree
The restorative justice process met my needs in response to this case.				
The restorative justice facilitator(s) was responsive to my needs.				
The restorative justice <u>facilitator</u> treated me with respect.				
The <u>offender</u> treated me with respect.				
The <u>victim</u> treated me with respect.				
The other <u>community members</u> treated me with respect.				
I felt safe during the restorative justice process.				

I am satisfied with my restorative justice contract for the offender.		
I am satisfied with my restorative justice experience.		
I would recommend restorative justice to others.		
The restorative justice process improved my experience with the criminal justice system.		

COMMENTS:

Is there anything else you would like to say about the restorative justice process or about how this case was handled?

